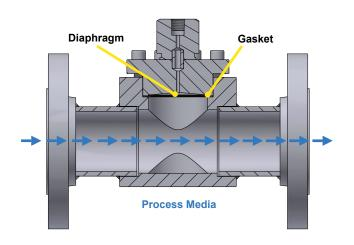
Reotemp's Flanged Flow Thru Diaphragm Seals are ideal for installation in applications requiring little interruption to process flow. This style flow thru diaphragm seal can be made to specific face-to-face dimensions in order to fit existing piping structures.

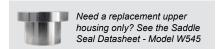


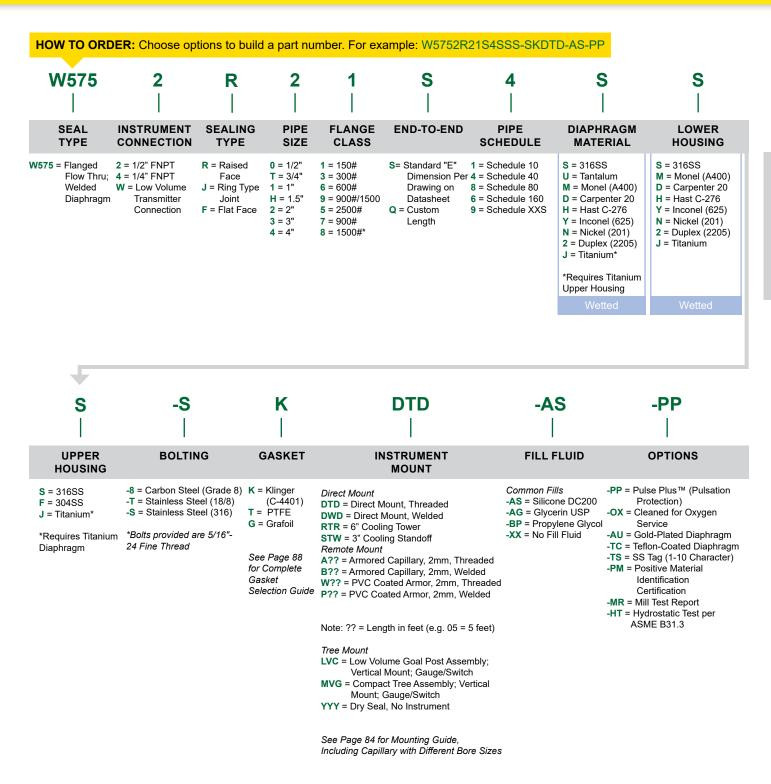
## FEATURES / BENEFITS

- · Welded Diaphragm for Maximum Durability
- Wide Variety of Diaphragm and Material Options
- Continuous Flow Design Reduces Clogging Potential; Ideal for Slurries or High Viscosity Fluids
- Easy Cleanout of Diaphragm Cavity without Compromising Filled System

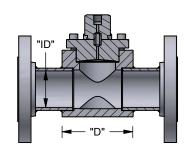
| Diaphragm                     | 316SS<br>others   | , Hast C-276, Tar   | ntalum  | , Monel, or            |  |
|-------------------------------|---|---------------------|---------|------------------------|--|
| Lower Housing                 | 316SS   | , Hast C-276, Mo    | nel, or | others                 |  |
| Gasket                        | PTFE,   | Grafoil, or Klinge  | er      |                        |  |
| Upper Housing                 | 316SS   | Standard            |         |                        |  |
| Process<br>Temperature Limits |   |                     | W       | 575                    |  |
|                               |   | PTFE Gasket         | -110    | /350°F                 |  |
|                               |   | Klinger Gasket      | -110    | /450°F                 |  |
|                               |   | Grafoil Gasket      | -40/    | 750°F                  |  |
| Ambient<br>Temperature Limits | Determined by the pressure instrument.  |                     |         |                        |  |
| Max Working<br>Pressure       | The Maximum Working Pressure of the Diaphragm Seal is Based on the Flange Rating, Pipe Schedule and Material. Contact Factory for Details |                     |         |                        |  |
| Minimum                       |   |                     |         |                        |  |
| Recommended Span              |   |                     |         | W575                   |  |
|                               | 2   | .5" & 3.5" Gauges   |         | 15 psi                 |  |
|                               | 4"  | , 4.5", & 6" Gauges |         | 30 psi                 |  |
|                               | Transmitter (Gauge Pressure) Transmitter (Differential Pressure)  |                     |         | 150" H <sub>2</sub> O  |  |
|                               |   |                     |         | 300" H <sub>2</sub> Od |  |
|                               | Differ  | ential Pressure Gau | ıge     | N/A                    |  |



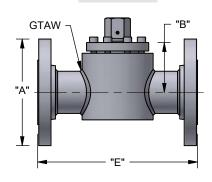




PTC-0424 (800) 648-7737 reotemp.com 116

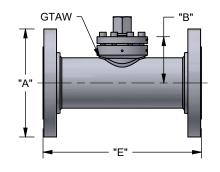


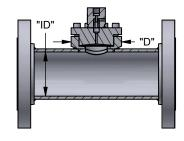
Style A W575



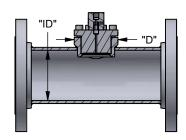
| W575 Style A |               |       |      |     |      |  |  |  |
|--------------|---------------|-------|------|-----|------|--|--|--|
| Size         | Flange Rating | Α     | В    | E   | D    |  |  |  |
| 1/2"         | 150           | 3.5"  | 2.7" | 7"  | 3.5" |  |  |  |
| 1/2"         | 300           | 3.75" | 2.7" | 7"  | 3.5" |  |  |  |
| 3/4"         | 150           | 3.88" | 3"   | 7"  | 3.5" |  |  |  |
| 3/4"         | 300           | 4.63" | 3"   | 7"  | 3.5" |  |  |  |
| 1"           | 150           | 4.25" | 3.2" | 7"  | 3.5" |  |  |  |
| 1"           | 300           | 4.88" | 3.2" | 8"  | 3.5" |  |  |  |
| 1 1/2"       | 150           | 5"    | 3.9" | 8"  | 4.0" |  |  |  |
| 1 1/2"       | 300           | 6.13" | 3.9" | 9"  | 4.0" |  |  |  |
| 2"           | 150           | 6"    | 4.4" | 9"  | 4.0" |  |  |  |
| 2"           | 300           | 6.5"  | 4.4" | 10" | 4.0" |  |  |  |

## Style B W575

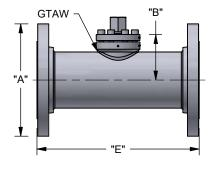




| W575 Style B |               |       |      |     |      |  |  |
|--------------|---------------|-------|------|-----|------|--|--|
| Size         | Flange Rating | Α     | В    | E   | D    |  |  |
| 3"           | 150           | 7.5"  | 3.3" | 11" | 3.5" |  |  |
| 3"           | 300           | 8.25" | 3.3" | 12" | 3.5" |  |  |



Style C W575



| W575 Style C |               |       |      |     |      |  |  |  |  |
|--------------|---------------|-------|------|-----|------|--|--|--|--|
| Size         | Flange Rating | Α     | В    | E   | D    |  |  |  |  |
| 4"           | 150           | 9"    | 3.7" | 13" | 3.5" |  |  |  |  |
| 4"           | 300           | 10"   | 3.7" | 14" | 3.5" |  |  |  |  |
| 6"           | 150           | 11"   | 4.7" | 16" | 3.5" |  |  |  |  |
| 6"           | 300           | 12.5" | 4.7" | 17" | 3.5" |  |  |  |  |
| 8"           | 150           | 13.5" | 5.7" | 16" | 3.5" |  |  |  |  |
| 8"           | 300           | 15"   | 5.7" | 17" | 3.5" |  |  |  |  |

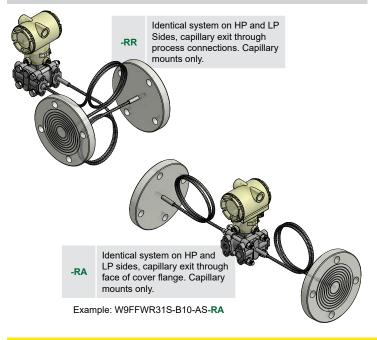
# SMART TRANSMITTER ATTACHMENT




## **DIFFERENTIAL PRESSURE ASSEMBLY**

**Balanced System** A complete assembly with one part number that includes two diaphragm seals, two capillaries, two fills, and one complete assembly calibration certificate.

**Unbalanced DP System** Where seal, mount, capillary, or fill is not identical. A complete assembly includes one diaphragm seal on the HP side AND one diaphragm seal on the LP side.









-RB Mount via Face of Cover Flange
Side High Pressure



-RL Mount via Process Connections
Side Low Pressure



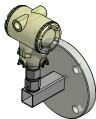
| -RC  | Mount via Face of<br>Cover Flange |
|------|-----------------------------------|
| Side | Low Pressure                      |

## **GAUGE PRESSURE ASSEMBLY**

#### In Line Pressure Transmitter



Mount to In-Line Gauge
-R1 Pressure Transmitter.
Direct or remote mount.



Horizontal Mount (Tank Mount) to In-Line Gauge Pressure Transmitter. Direct mount only. **Traditional Mount for Gauge Pressure** Seal mount on one side only, other side is vented.

-R2



Instrument mount through process connections, HP Side. Use "R3" if mounting to LP side



Instrument mount through face of cover flange, HP Side. Use "R9" if mounting to LP Side

85 (800) 648-7737 reotemp.com PTC-0424

## INSTRUMENT MOUNTING CONFIGURATIONS

#### **DIRECT MOUNT**

Direct Mounting a pressure gauge, switch, or transmitter is the most common diaphragm seal assembly.



- Allows Replaceability
- High Quality Thread Sealant
- · Inspector Seal



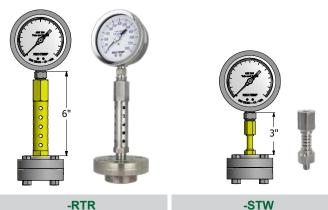
- Tamper Proof
- · Rated for High Temps
- Leak Resistant

| Code | Description                    | Max. Temp |
|------|--------------------------------|-----------|
| -DTD | Threaded Instrument Connection | 400°F     |
| -DWD | Welded Instrument Connection   | 600°F     |

**Assembly Notes:** Welded connection recommended for pressure exceeding 1,500 psi for purposes of leak prevention.

## **COOLING ELEMENTS**

Used in either high temp or cold temp applications, Cooling Elements mounted above diaphragm seals quickly normalize fluid temperature toward ambient. This protects the pressure instrument while still maintaining the convenience of a direct mount.



| Code | Description         | Max. Temp |
|------|---------------------|-----------|
| -RTR | 6" Cooling Tower    | 750°F     |
| -STW | 3" Cooling Standoff | 600°F     |

**Assembly Notes:** Cooling elements are welded to diaphragm seal. Instruments are threaded to cooling element unless specified. All lengths are nominal.

#### **REMOTE MOUNT**

Remote Mounting a pressure instrument using flexible capillary is a common mounting method when the point of measurement is in a hazardous or inconvenient location.

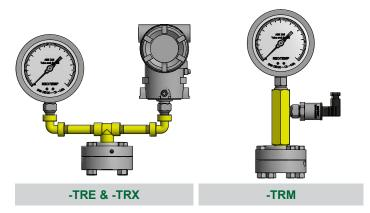


| Code   | Description               |  |  |  |
|--|---------------------------|--|--|--|
| Α  | Armored, Threaded, 2mm    |  |  |  |
| В  | Amored, Welded, 2mm       |  |  |  |
| W  | PVC, Threaded, 2mm        |  |  |  |
| Р  | PVC, Welded, 2mm          |  |  |  |
| С  | Armored, Threaded, 1mm    |  |  |  |
| E  | Armored, Welded, 1mm      |  |  |  |
| F  | PVC, Threaded, 1mm        |  |  |  |
| G  | PVC, Welded, 1mm          |  |  |  |
| Н  | Armored, Threaded, 0.55mm |  |  |  |
| J  | Armored, Welded, 0.55mm   |  |  |  |
| K  | PVC, Threaded, 0.55mm     |  |  |  |
| L  | PVC, Welded, 0.55mm       |  |  |  |
| Note: ?? = Length in feet (e.g. 05 = 5 feet) |                           |  |  |  |

**Assembly Notes:** 2mm, 1mm, and .55mm are capillary inner diameter. Ambient temperature limit of PVC coated armor is 250°F. Process temperature limit of threaded connections is 400°F. Standard instrument connection is threaded (Smart Transmitters are welded), unless specified by customer.

## TREE ASSEMBLIES

Tree Assemblies offer the ability to mount two pressure instruments onto one diaphragm seal, allowing the user to gain both a local indication and a remote signal without adding an additional pipe insertion.



| Code | Description                                     | Max. Temp |
|------|---|-----------|
| -TRE | Goal Post, Low Pressure Assembly (Max. 150 psi) | 400°F     |
| -TRX | Goal Post, Heavy Duty (Max. 3,000 psi)          | 600°F     |
| -TRM | Compact Tree Assembly (Max. 3,000 psi)          | 600°F     |

**Assembly Notes:** Threaded joints are fully welded for consistent instrument orientation. Instrument connections are threaded unless specified by customer. Diaphragm seal must displace enough fluid to drive both instruments.

# Diaphragm Seals

# **GASKET SELECTION GUIDE**

Gasket selection depends on your process temperature, reactivity and other varioables. For most applications Klinger is standard however suitibility for process is determined by the customer.

## **GASKET SELECTION CHART**

| Code | Material         | Maximum<br>Temperature<br>(°F) | Minimum<br>Temperature<br>(°F) | Description   | Common Applications   | Cost |
|------|------------------|--------------------------------|--------------------------------|---|---|------|
| К    | Klinger<br>C4401 | 500°F                          | -110°F                         | Compressed aramid synthetic fiber reinforced with<br>a nitrile binder. Excellent sealability and general<br>purpose use   | Mild inorganic and organic acids, concentrated and diluted alkalies, water, brine, industrial gases, oils, refrigerants, petroleum and derivates        | -    |
| 5    | Silver Ag<br>3N5 | 750°F                          | -150°F                         | (Preferred choice for high temp, low temp, and<br>high pressure applications) 99.95% pure silver (Ag)<br>sheet. Exceptional sealability and use in extreme<br>temperature and pressure applications. Only gasket<br>that can be re-used in certain conditions | Extreme Temperatures and Pressures,<br>Cryogenics, Nuclear, Deep Vacuum,<br>Solvents, Alcohols, Steam, Silicone,<br>Vegetable and Petroleum oils, Fuels | \$\$ |
| Y    | Gylon<br>3510    | 500°F                          | -150°F                         | (Preferred choice for most corrosive applications) PTFE filled with barium sulfate. Good Sealability as well as improved relaxation and cold flow resistance versus PTFE  | Strong caustics, hydrocarbons, steam, chlorine, moderate acids, cryogenics, aluminum fluoride   | \$\$ |
| Т    | Virgin<br>PTFE   | 400°F                          | -150°F                         | Polytetrafluoroethylene Resin. Exceptional chemical resistance. Poor cold flow and relaxation properties  | Inert to nearly all chemicals   | \$   |
| Z    | Kalrez           | 620°F                          | 30°F                           | High temperature resistant perfluoroelastomer with excellent tensile strength, sealability, and elasticity  | Oxidizing and Reactive Chemicals, Steam,<br>Alcohols, Aldehydes, Ethers, Esters, Ketones,<br>Acids and Bases  | \$\$ |
| С    | Top Chem<br>2000 | 450°F                          | -150°F                         | PTFE filled with silicone carbide (SiC). Excellent Sealability and improved relaxation resistance over PTFE   | Strong acids and alkalines, Steam, Motor fuel and oils, Aromates, Esters, Ketones, Alcohols   | \$\$ |
| М    | EPDM             | 200°F                          | -20°F                          | Ethylene Propylene Diene Monomer Rubber. Good elasticity, Tensile Strength, and Sealability. Exhibits limited elevated temperature resistance.  | Silicone and Vegetable oils, Ketones, Esters,<br>Alkalies, Most Acids, Water  | \$   |
| V    | Viton            | 400°F                          | -10°F                          | Fluorinated synthetic polymer or fluoroelastomer that contains excellent elasticity, tensile strength, and sealability as well as good medium temperature resistance  | Variety of acids and bases, animal and vegetable oils, hydrocarbons   | \$   |
| G    | Grafoil          | 750°F                          | -40°F                          | Made of pure compressed homogenous graphite flake with a corrosion inhibitor. Contains no binders or resins. Very fragile with very low tensile strength and elasticity   | Elevated temperature processes, aggressive and corrosive chemicals, Nuclear   | \$   |
| В    | Buna-N           | 200°F                          | -20°F                          | Also known as NBR, is a black nitrile synthetic rubber compound with excellent elasticity, tensile strength, and abrasion resistance, but exhibits poor elevated temperature characteristics  | Petroleum-Based and Synthetic Oils, Alcohols,<br>Hydraulic Fluids, Fuels, Water, Silicone<br>Greases, Solvents  | \$   |

**Re-use**: Re-use subject to gasket condition and presence of corrosion or pitting on mating parts. Only recommended for up to three re-use cycles. Re-assembly of the diaphragm seal to be performed per Reotemp standards and procedures to ensure proper seating.

Max Working Pressure: Gasket Selection does not impact the MWP of the configured diaphragm seal.

Process Compatibility: The listed common applications are to be used as a guide only. Actual chemical compatibility of the process with the chosen gasket material should be approved by qualified personnel.

# Diaphragm Seals

# **FILL GUIDE**

Diaphragm seals are designed to protect pressure instruments from hot process media and corrosive chemicals while minimizing any negative effect on instrument accuracy and durability. A well-made diaphragm seal can achieve this goal only if it is properly assembled, filled, and tested. Reotemp's highly trained technicians use state-of-the-art equipment so that every diaphragm seal assembly is filled and tested to assure optimal instrument performance:

- ✓ 24-hour Minimum Fluid De-gassing
- ✓ Evacuated Instrument Chamber Up to 10-8
  mbar Absolute
- ✓ Complete Fill Integrity Check
- √ Fill-port Leak Test
- ✓ Post-fill Static Test
- ✓ Verification of Instrument Calibration
- ✓ High-temp Pipe Sealant Option for Joints
- √ Tamper-proof (Inspection Seal) Lacquer used on All Threaded Joints
  - Sturdy Diaphragm Packaging Protection

| Part<br>Number<br>Code | Name                            | Description   | Temperature<br>Range<br>(Vacuum Service<br><5psia) | Pulse <sup>+™</sup> | Viscosity<br>cst @<br>~77°F | Specific<br>Gravity<br>@ ~77°F | Thermal<br>Expansion<br>cc/cc/°C |  |  |  |  |
|------------------------|---------------------------------|---|--|---------------------|-----------------------------|--------------------------------|----------------------------------|--|--|--|--|
|                        | STANDARD FILL FLUID             |   |  |                     |                             |                                |                                  |  |  |  |  |
| AS                     | Silicone<br>DC200 <sup>1</sup>  | This is the standard fill fluid for most diaphragm seal applications.   | -40°F to 400°F<br>(-40°F to 250°F)                 | Yes                 | 20                          | 0.94                           | .00104                           |  |  |  |  |
|                        | HIGH TEMP SILICONE              |   |  |                     |                             |                                |                                  |  |  |  |  |
| ВН                     | Silicone<br>DC704 <sup>1</sup>  | Standard for Smart Transmitters and capillary systems. Performs well in applications with high temperature and a deep vacuum.   | 0°F to 650°F<br>(0°F to 450°F)                     | No                  | 44                          | 1.07                           | .00077                           |  |  |  |  |
| B1                     | Silicone<br>DC710 <sup>1</sup>  | Highest temperature rating; ideal for gauge seal assemblies. Too thick for capillary assemblies. Response time can become very slow in cold conditions.   | 50°F to 750°F<br>(50°F to 400°F)                   | Yes                 | 500                         | 1.11                           | .00043                           |  |  |  |  |
| C8                     | Syltherm 800 <sup>2</sup>       | Low viscosity allows it to perform well in both low and high temperatures. Not recommended for vacuum service or at high temperatures when under low static pressure.   | -40°F to 750°F<br>(-40°F to 150°F)                 | No                  | 9.5                         | 0.93                           | .00136                           |  |  |  |  |
| B5                     | Silicone<br>DC705 <sup>1</sup>  | Performs very well in high temperatures when under vacuum. The high viscosity and freezing point of this fluid makes it a poor choice for cold or outdoor installations without heat tracing.                               | 50°F to 675°F<br>(50°F to 550°F)                   | Yes                 | 175                         | 1.09                           | .00096                           |  |  |  |  |
| B2                     | Silicone<br>DC550 <sup>1</sup>  | Similar high temperature performance as DC705, however it performs better at lower temperatures.  | -40°F to 575°F<br>(-40°F to 400°F)                 | No                  | 125                         | 1.07                           | .00076                           |  |  |  |  |
|                        |                                 | FOOD GRADE  |  |                     |                             |                                |                                  |  |  |  |  |
| AG                     | Glycerin USP                    | This is the standard fill fluid for most gauge seal assemblies for food, beverage, and pharmaceutical applications. Its high viscosity will cause very slow response at times in low temperature and outdoor installations. | 60°F to 450°F<br>(Not Suitable)                    | Yes                 | 1100                        | 1.26                           | .00061                           |  |  |  |  |
| BN                     | NEOBEE M207                     | Low viscosity and a wide temperature range makes this the standard sanitary fill fluid for Smart Transmitters and capillary systems.  | -10°F to 400°F<br>(-10°F to 200°F)                 | No                  | 10                          | 0.92                           | .00101                           |  |  |  |  |
| BS                     | Food Grade<br>Silicone          | Highest temperature limit for food grade fluids. Because of its high viscosity it does not perform well in low temperatures.  | 20°F to 550°F<br>(20°F to 250°F)                   | Yes                 | 350                         | 0.97                           | .00096                           |  |  |  |  |
| ВР                     | Propylene<br>Glycol             | This is the fill fluid used when Glycol is called for on the customer specification. It has a very narrow temperature range.  | 0°F to 200°F<br>(Not Suitable)                     | No                  | 2.85                        | 1.03                           | .00073                           |  |  |  |  |
|                        | INE                             | RT (TYPICALLY FOR CHLORINE AND OXYGEN APPLICATIONS O  | R IN SILICONE-I                                    | FREE ENVIR          | RONMENTS                    | )                              |                                  |  |  |  |  |
| C1                     | Fomblin Y06 <sup>4</sup>        | Ideal inert fluid for transmitter applications. Relatively high vapor pressure above 200°F. Not recommended for use in high temperature situations with low static pressure.  | -40°F to 450°F<br>(0°F to 250°F)                   | No                  | 71                          | 1.88                           | .00086                           |  |  |  |  |
| C2                     | Halocarbon<br>6.3 <sup>3</sup>  | Standard inert fluid used in gauge seal assemblies.   | -40°F to 400°F<br>(-40°F to 200°F)                 | Yes                 | 6.3                         | 1.87                           | .00084                           |  |  |  |  |
| C3                     | Halocarbon<br>1.8 <sup>3</sup>  | Typically used in low temperature applications because of its low viscosity.  | -110°F to 220°F<br>(-100°F to 100°F)               | No                  | 1.8                         | 1.82                           | .00084                           |  |  |  |  |
| C4                     | Fluorolube<br>FS-5 <sup>5</sup> | Similar performance to Halocarbon 6.3, however not suitable for vacuum service.   | -40°F to 450°F<br>(Not Suitable)                   | No                  | 5                           | 1.86                           | .00087                           |  |  |  |  |
|                        |                                 | SPECIALTY   |  |                     |                             |                                |                                  |  |  |  |  |
| СК                     | Krytox 1506 <sup>6</sup>        | Specialty fill fluid, inert.  | -40°F to 350°F<br>(-40°F to 300°F)                 | No                  | 62                          | 1.88                           | .00095                           |  |  |  |  |
| BE                     | Ethylene<br>Glycol              | Occasionally used in annular (O-ring) seal assemblies.  | -25°F to 320°F<br>(Not Suitable)                   | No                  | 30                          | 1.10                           | .00062                           |  |  |  |  |
| СТ                     | Syltherm XLT <sup>2</sup>       | Used for very low process temperatures.   | -150°F to 500°F<br>(Not Suitable)                  | No                  | 1.4                         | 0.85                           | .00168                           |  |  |  |  |

- 1 Trademark Dow Corning
- 3 Trademark Halocarbon Product Corporation
- 5 Trademark Hooker Chemical Company
- 7 Trademark Stepan Specialty Products

- 2 Trademark The Dow Chemical Company
- 4 Trademark AUSIMONT S.P.A
- 6 Trademark The Chemours Company FC, LLC
- . . .

Note: PulsePlus™ fill fluids may have different physical properties than specified. Chemical composition and temperature ranges do not vary.